UK Index Linked Gilts Over 5 Years Index Sub-Fund

 $31\,\mathrm{December}\,2022$ Marketing Communication

Fund Objective

The Sub-Fund aims to track the FTSE® Actuaries UK Index-Linked Gilts over 5 Years Index, or its recognised replacement or equivalent (the "Index").

Investment Strategy

The Sub-Fund primarily invests in the UK Government securities constituting the index, although British Government bond futures may be used for efficient portfolio management.

Benchmark

FTSE Actuaries UK Index Linked Gilts over 5 Years Index

Structure

Limited Company

Domicile

United Kingdom

Fund Facts

Fund Facts		
NAV	3.25 GBP as of 30 December 2022	
Currency	GBP	
Net Assets (millions)	534.82 GBP as of 30 December 2022	
Inception Date	02 July 1998	
Investment Style	Index	
Zone	United Kingdom	
Settlement	Redemption Settlement Cycle, DD+2; Subscription Settlement Cycle, DD+2	
Notification Deadline	DD-1 10:00am London time	
Valuation	Daily market close	
Minimum Initial Investment N/A		
Minimum Subsequent Investment	N/A	
Management Fees TER Max	Charged Outside fund, direct to client Fees paid by investors detailed in Fee & Instruction letter	
Spreads		
Subscription	0%	
Redemption	0%	

Performance

Annualised	Fund	Benchmark	Difference
1 Year (%)	-38.02	-37.98	-0.04
3 Year (%)	-10.15	-10.10	-0.05
5 Year (%)	-5.05	-5.03	-0.03
Since Inception (%)	4.95	4.99	-0.04
Cumulative			
3 Month (%)	-7.63	-7.53	-0.09
1 Year (%)	-38.02	-37.98	-0.04
3 Year (%)	-27.47	-27.36	-0.12
5 Year (%)	-22.84	-22.73	-0.10
Since Inception (%)	225.31	228.09	-2.78
Calendar			
2022 (year to date)	-38.02	-37.98	-0.04
2021	4.08	4.22	-0.14
2020	12.42	12.38	0.04
2019	6.81	6.79	0.02
2018	-0.39	-0.40	0.01

Past performance is not a guarantee of future results. Investing involves risk including the risk of loss of capital.

Performance returns for periods of less than one year are not annualised.

Returns are gross of fees (based on unit price) and net of irrecoverable withholding tax.
The index returns are unmanaged and do not reflect the deduction of any fees or expenses. The index returns reflect all items of income, gain and loss and the reinvestment of dividends and other income. The performance includes the reinvestment of dividends and other corporate earnings and is calculated in GBP.

The calculation method for value added returns may show rounding differences.

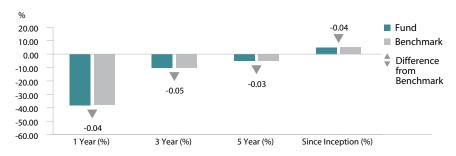
When the Fund is closed according to its official Net Asset Value (NAV) calendar but, nonetheless, a significant portion of the underlying security prices can be determined, a Technical NAV is calculated. Past Performance indicated herein has therefore been calculated using a Technical NAV when required, as well as the official NAV of the Fund as at each other business day for the relevant period.

Any spreads disclosed are indicative only and are subject to the discretion of the investment manager, based on market conditions at the time of transaction.

Source: SSGA.

All data is as at 31/12/2022

Annualised Performance



Fund Characteristics

	Fund	Benchmark
Average Coupon (%)	0.66	0.66
Average Maturity (Years)	20.87	20.86
Real Yield to Maturity (%)	0.37	0.37
Current Yield (%)	0.48	0.48
Effective Convexity	4.94	4.94
Effective Duration (Years)	19.08	19.08
Option Adjusted Spread (bps)	9.71	9.73
Number of Issues	32	27
0000		

Source: SSGA.

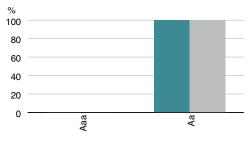
Sector Allocation	Fund (%)	Benchmark (%)
Treasury	99.93	100.00
Cash	0.07	-
Total	100.00	100.00

Source: SSGA.

Credit Rating Exposure Allocation	Fund (%)	Benchmark (%)
Aaa	0.07	-
Aa	99.93	100.00
Total	100.00	100.00

Source: SSGA.

Credit quality rating is based on an average of Moody's, S&P, and Fitch.

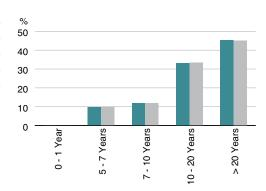


For More Information

Visit our website www. ssga.com or contact your representative SSGA office.

Anna Hayes Client Relationship Manager +44 (0) 20 3395 6129 Chris Edwards Client Relationship Manager +44 (0) 20 3395 3932

Maturity Allocation	Fund (%)	Benchmark (%)
0 - 1 Year	0.07	-
5 - 7 Years	9.65	9.73
7 - 10 Years	11.82	11.77
10 - 20 Years	33.22	33.37
> 20 Years	45.24	45.13
Source: SSGA.		



Characteristics, holdings and country allocations shown are as of the date indicated and are subject to change.

Please note that full details of underlying fund holdings can be found on www.ssga.com.

For Professional Clients / Qualified Investors Use Only. Not for public distribution.

Marketing Communication

For investors in the United Kingdom: State Street Global Advisors Limited. Authorised and regulated by the Financial Conduct Authority. Registered in England. Registered No. 2509928. VAT No. 5776591 81. Registered office: 20 Churchill Place, Canary Wharf, London, E14 5HJ. Telephone: 020 3395 6000. Facsimile: 020 3395 6350. Web: www.ssga.com

The information provided does not constitute investment advice as such term is defined under the Markets in Financial Instruments Directive (2014/65/EU) and it should not be relied on as such. It should not be considered a solicitation to buy or an offer to sell any investment. It does not take into account any investor's or potential investor's particular investment objectives, strategies, tax status, risk appetite or investment horizon. If you require investment advice you should consult your tax and financial or other professional advisor. All material has been obtained from sources believed to be reliable. There is no representation or warranty as to the accuracy of the information and State Street shall have no liability for decisions based on such information.

The information contained in this communication is not a research recommendation or 'investment research' and is classified as a 'Marketing Communication' in accordance with the Markets in Financial Instruments Directive (2014/65/EU) or applicable Swiss regulation. This means that this marketing communication (a) has not been prepared in accordance with legal requirements designed to promote the independence of investment research (b) is not subject to any prohibition on dealing ahead of the dissemination of investment research.

We recommend you read the MPF Key Features Document and Policy Document for full details about the Fund, including fees and risks. Please refer to the "General Risks Applicable to All Sub-Funds" and to the relevant "Sub-Fund Specific Risk Factors" sections of the "Key Features of Managed Pension Funds Limited" document, which is available at: https://www.ssga.com/publications/firm/Key-Features-of-Managed-Pension-Funds-Limited.pdf

Investing in the Managed Pension Fund is effected by means of an insurance policy written by Managed Pension Funds Limited, a member of the State Street group of companies. This document should not be construed as an invitation or inducement to engage in investment activity. The Managed Pension Fund is available to pension schemes (including overseas schemes) registered with HM Revenue and Customs for the purposes of Chapter 2 of Part IV of the Finance Act 2004. This document should therefore only be circulated to the Trustees of such schemes and their advisers who are deemed to be professional persons (this includes professional clients and eligible counter parties as defined by the Financial Conduct Authority). It should not be circulated to or relied upon by any other persons. In particular scheme members should consult with their employer or scheme trustee. Please note that neither State Street Global Advisors Limited or Managed Pension Funds Limited offer actuarial services and any investment service undertaken by those firms with an objective of matching projected pension fund liabilities does not include, or take responsibility for, the calculation of projected liabilities. Any illustrations exclude the impact of fees, and actual investment returns may differ from projected cashflows, these projected cashflows are not projections of any future benefit payable under a specific policy.

TER Max represents the fund's aggregate operating and management fees excluding transaction costs. Transaction costs are billed separately to the fund.

The trademarks and service marks referenced herein are the property of their respective owners. Third party data providers make no warranties or representations of any kind relating to the accuracy, completeness or timeliness of the data and have no liability for damages of any kind relating to the use of such data.

The whole or any part of this work may not be reproduced, copied or transmitted or any of its contents disclosed to third parties without SSGA's express written consent.